

ABAT series battery online monitoring system

Installation and Instruction Manual V1.1

Acrel Co., Ltd.

Statement

All rights reserved. Without the written permission of the company, any paragraphs and chapters in this manual shall not be excerpted, copied or reproduced or transmitted in any form, otherwise all consequences shall be borne by the offender.

The company reserves all legal rights.

The company reserves the right to modify the product specifications described in this manual without prior notice. Before ordering, please consult your local agent for new specifications of this product.

Contents

1 Overvie	1
2 Product Model	1
3 Product Description	2
3.1 ABAT-M-02 Collector	2
3.2 ABAT-M-06 Collector	4
3.3 ABAT-S Battery Monitoring Module	7
3.4 ABAT-C Current Temperature Monitoring Module	9
3.5 ABAT-D Touch Screen	15
3.6 Acrel-8000 Integrated Energy Efficiency Management System	18

1 Overview

Acrel's ABAT series battery online monitoring system is an online battery monitoring product, which can give early warning and battery balancing for failed batteries, and meets the requirements of ANSI/TIA-942 standard. The system has the function of monitoring the voltage, internal resistance and internal temperature of the battery, and is very convenient for installation, maintenance and access. The system is mainly composed of ABAT-S module, ABAT-C module and ABAT-M collector. The collector can query alarms and real-time data, set parameters, etc., and can choose a monitoring platform to realize centralized network management.

2 Product Model

Name	Model	Function Description
Collector	ABAT-M-02	Auxiliary power supply AC220V, can manage up to six groups of batteries, the maximum total number is 960, with display and buttons
Collector	ABAT-M-06	Auxiliary power supply AC220V, can manage up to six groups of batteries, the maximum total number is 360, with display and buttons
Single Battery Monitoring Module	ABAT-S-02	Monitor a 2V battery, monitor battery voltage, internal resistance and negative electrode temperature
Single Battery Monitoring Module	ABAT-S-06	Monitor a 6V battery, monitor battery voltage, internal resistance and negative electrode temperature
Single Battery Monitoring Module	ABAT-S-12	Monitor a 12V battery, monitor battery voltage, internal resistance and negative electrode temperature
Current Temperature Monitoring Module	ABAT-C-500	Monitor a charge and discharge current and an environment temperature, the maximum current range is 1000A
Charge and Discharge Current Transformer	ABAT-CS-210	Hall Sensor, inner diameter 21, one for each battery
Charge and Discharge Current Transformer	ABAT-CS-405	Hall Sensor, inner diameter 40.5, one for each battery
Touch Screen	ABAT-D-07	7-inch industrial-grade capacitive touch screen, local display and control expansion
Integrated Energy Efficiency Management System	Acrel-8000	Monitor high and low voltage power distribution, monitor and analyze important equipment, including UPS, air conditioners, column cabinets, batteries, diesel engines, and provide operation and maintenance functions to help users manage.

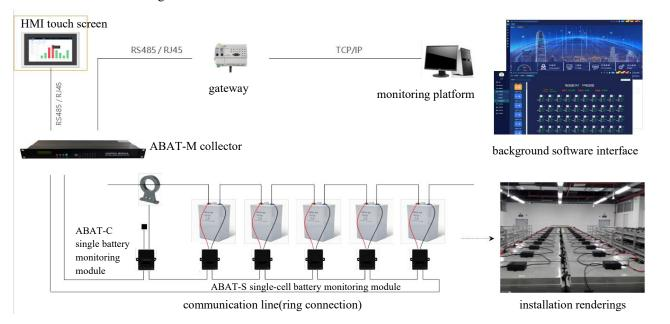
3 Product Description

3.1 ABAT-M-02 Collector

Management and Data — Processing Analysis	> It is used to manage and collect the data of the front-end
1.0000000000000000000000000000000000000	distributed single battery monitoring module, and perform
	data processing, analysis, alarm generation, saving and
	uploading
	> One collector can manage up to six sets of batteries
	> The data is automatically analyzed and processed, and the
	remaining capacity of the battery can be estimated
	> Support MODBUS and SNMP protocols, easy access to
	third-party monitoring systems
	> Support standard cabinet installation or battery rack/cabinet
	installation
	Flexible configuration and easy maintenance

Introduction

The collector plays the role of a management host, which is used to read the battery monitoring data of the front-end single battery monitoring sub-module, analyze and process the data, and estimate the remaining capacity of each cell and the entire battery group. All operating parameters can be set directly through the module panel, and the collected data can be viewed directly. The collector will automatically and regularly save key battery data, and can upload it to a third-party monitoring system through the RS485 port or network port. One collector can manage up to six groups of batteries, and the maximum number of manageable modules is 960.



The collector communicates with the front-end single battery monitoring sub-module through its own four sets of UART ports, and can read data such as battery voltage, internal resistance, temperature, charge and discharge current, and environment temperature.

Estimation of remaining capacity

The built-in capacity estimation model can automatically obtain the remaining capacity of the battery according to the monitored battery data.

Support multiple communication protocols The collector has RS485 and network ports, supports MODBUS/RTU, MODBUS/TCP and SNMP protocols, and has dry contact output, which is extremely easy to connect to third-party systems.

WEB configuration function

With WEB remote parameter configuration function With WEB remote real-time data query function

Local data storage

Key data such as alarm records, event records, and discharge records can be saved.

High stability

The long-term operation of the product is reliable and stable.

Wide range of applications

Suitable for UPS/EPS/HVDC, data centers, communications, nuclear power, electricity, military, high-speed rail, subways, airports, factories, government departments, battery manufacturers, fire safety, etc.



Specification

Working environment

operating temperature: -10°C~50°C relative humidity: 5%~95% atmospheric pressure: 80~110kPa

Management ability

One collector can manage up to six groups of batteries, and the maximum total number of batteries that can be monitored is 960

Power requirements

 $85{\sim}264VAC~(standard)$, DC48V or DC110 ${\sim}370V~(optional)$, 15W

Protection

With overvoltage and short circuit protection

Communication interface

With RS485 and 10/100M network port, support MODBUS/RTU, MODBUS/TCP and SNMP protocol

Insulation withstand voltage 2000VAC Installation method

Fixed on 19-inch cabinet or battery rack

Weight

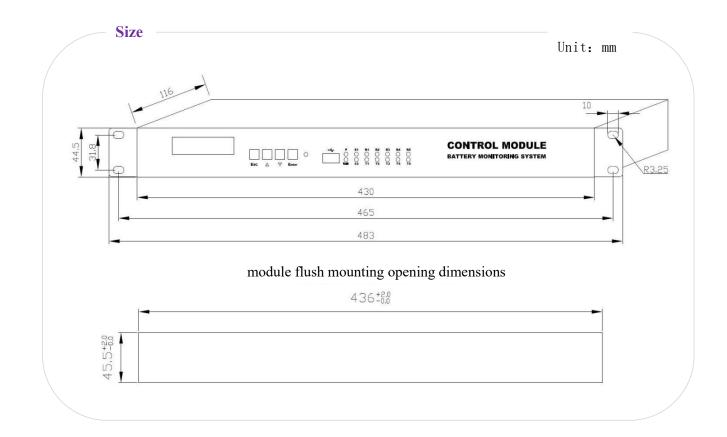
1.8Kg

Reliability

Auto restart trigger: built-in WDT MTBF: 100,000 hours

Display

With LCD display, you can view real-time and historical records



3.2 ABAT-M-06 Collector

Management and data

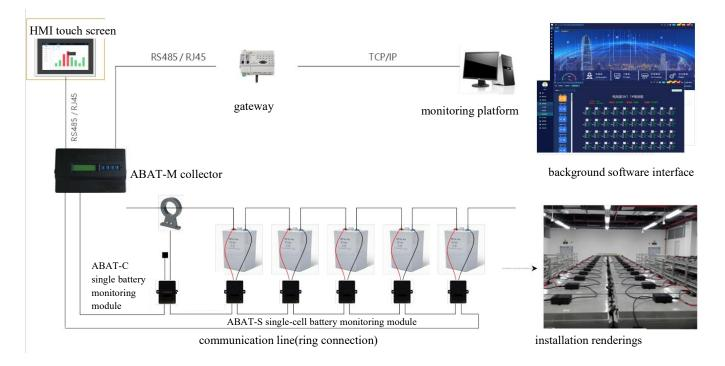
processing analysis



- It is used to manage and collect the data of the front-end distributed single battery monitoring module, and perform data processing, analysis, alarm generation, saving and uploading
- With display and operating buttons
- > One collector can manage 360 batteries
- The data is automatically analyzed and processed, and the remaining capacity of the battery can be estimated
- Support MODBUS and SNMP protocols, easy access to third-party monitoring systems
- > Flexible configuration and easy maintenance
- Low cost solution

Introduction

The collector plays the role of a management host, which is used to read the battery monitoring data of the front-end single battery monitoring sub-module, analyze and process the data, and estimate the remaining capacity of each cell and the entire battery group. All operating parameters can be set directly through the module panel, and the collected data can be viewed directly. The collector will automatically and regularly save key battery data, and can upload it to a third-party monitoring system through the RS485 port or network port. One collector can manage up to six groups of batteries, and the maximum number of manageable modules is 360.



Local data query

With display and operation buttons, support local data query **Estimation of remaining capacity**

Built-in capacity estimation model, which can automatically obtain the remaining capacity of the battery according to the monitored battery data

Support multiple communication protocols

The collector has RS485 and network ports, supports MODBUS/RTU, MODBUS/TCP and SNMP protocols, and has dry contact output, which is very easy to connect to third-party systems

WEB configuration function

With WEB remote parameter configuration function

With WEB remote real-time data query function

Local data storage

Key data such as alarm records, event records, and discharge records can be saved

High stability

Long-term operation of the product is reliable and stable

Wide range of applications

Suitable for battery monitoring such as

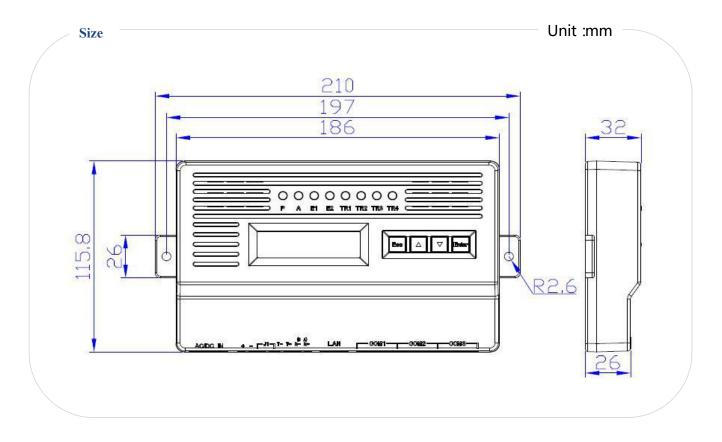
UPS/EPS/HVDC/communication power supply



Outward appearance

Specification

Working environment	Display
Operating temperature : $-10^{\circ}C \sim 50^{\circ}C$	With LCD display, you can view real-time and
Relative humidity : 5% ~ 95%	historical records
Atmospheric pressure : 80 ~ 110kPa	Insulation withstand voltage
Management ability	2000VAC
One collector manages up to six groups of batteries, and	Installation method
the maximum total number of batteries that can be	Battery rack installation or In-cabinet installation
monitored is 360	Weight
Power requirements	0.6Kg
$100 \thicksim 240 \mathrm{VAC}$ (standard) or DC48V (optional) , 15W	Reliability
Protection	Auto restart trigger: built-in WDT
With overvoltage and short circuit protection	MTBF: 100,000 hours
Communication interface With RS485 and 10/100M network port, support MODBUS/RTU, MODBUS/TCP and SNMP protocol	



3.3 ABAT-S Single Battery Monitoring Module

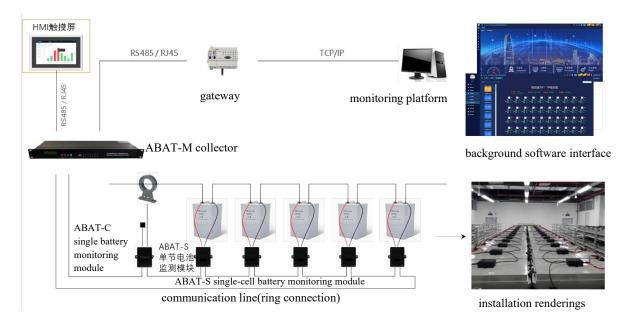
Battery voltage internal resistance temperature monitoring



- Online monitoring 24 hours a day to find batteries with deteriorated performance at any time
- Each module monitors a battery, monitors voltage, internal resistance and negative temperature, in line with ANSI/TIA-942 standard requirements
- With photoelectric isolation, support MODBUS protocol, easy access to third-party monitoring system
- Using advanced power consumption reduction technology, the operating current is as low as 3mA
- The installation is extremely simple, only need to connect one wire to the positive and negative poles, and it can be installed without special training
- > High performance, reliable and stable

Introduction

ABAT-S single battery monitoring module (S module for short) is an online battery monitoring sensor, which can be embedded into the existing monitoring system to realize online monitoring of the voltage, internal resistance and battery negative temperature of each backup battery, in line with ANSI/TIA -942 standard requirements. The monitoring system controls and reads data by sending MODBUS commands to the S module, and performs the internal resistance test. Each S module has an address that can be set. The installation and wiring of the S module is extremely simple and convenient. It can be directly attached to the battery, and the detachable connecting wire is used, so that the operation of the battery will not be affected during construction.



The S module must be converted into a standard RS485 or RS232 interface through a converter before it can be connected to the monitoring system, and the module is directly powered by a battery.

High precision design

The internal resistance measurement error is as low as 1%. **High stability**

The long-term operation of the product is reliable and stable.

Strong anti-interference

High anti-interference design can block the ripple interference of high-power and high-frequency UPS.

Single battery internal resistance test

The internal resistance of each battery is automatically and periodically measured by command control.

Single battery negative electrode temperature monitoring

Compared with the temperature of the battery shell, the temperature of the negative electrode is closer to the internal temperature of the battery, which reflects the real changes inside the battery and discovers the thermal runaway battery in time.

Low power design

The current drawn by the S module from the battery is as low as 3mA, which is many times lower than the industry average, and the impact on the battery is almost negligible.

Standard communication protocol

Support standard MODBUS protocol, access development is extremely simple.

Simple and convenient installation

The module can be directly attached to the battery and adopts a detachable connecting wire, which will not affect the operation of the battery during construction.

Wide range of applications

Suitable for UPS/EPS/HVDC, data centers, communications, nuclear power, electricity, military, high-speed rail, subways, airports, factories, government departments, battery manufacturers, fire safety, etc.

Outward appearance

S Module



Specification

Working environment

Operating temperature: -10°C~50°C

Relative humidity: $5\% \sim 95\%$

Atmospheric pressure: 80~110kPa

Monitoring capability

One S module monitors one battery.

Monitoring range

2V, 6V, 12V batteries, capacity less than 3000AH

Power requirements

Directly draw power from the monitored battery. When the 2V module is working normally, the current absorbed is 7mA, and the maximum is not more than 13mA. When the 6V and 12V modules are working normally, the current is 3mA, and the maximum is not more than 7mA. The current absorption of different modules is very consistent.

Reliability

Auto restart trigger: built-in WDT MTBF: 100,000 hours

Measuring range and accuracy

measurement content	range	precision
cell voltage	2V,6V,12V	±0.1%
monomer internal	50 \sim	±2%
resistance	65535uΩ	resolution $1 u \Omega$
negative temperature	-5°C \sim	±1°C
	+99.9°C	

Protection

Measurement circuit and power circuit with two-level

protection, with reverse polarity protection and photoelectric isolation

Communication interface

UART port, support MODBUS protocol

Insulation withstand voltage

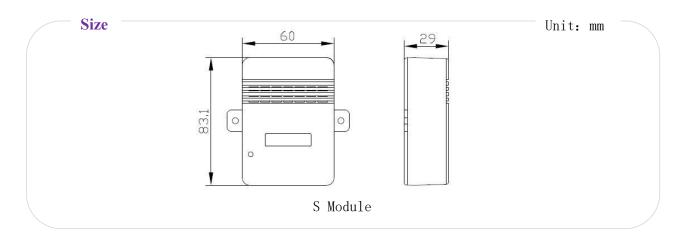
2000VAC

Installation method

Glued directly to the battery or mounted on the fixing bar

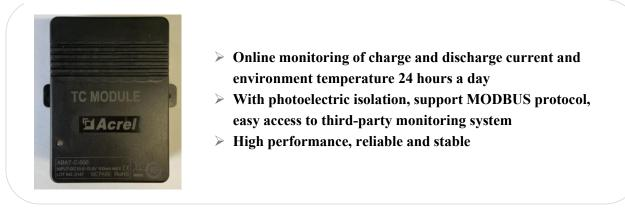
Weight

ABAT-S module 80g



3.4 ABAT-C Current Temperature Monitoring Module

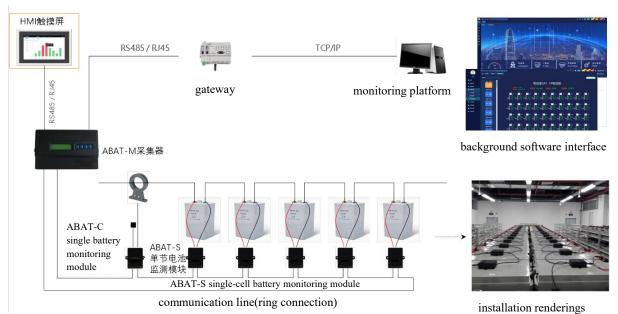
Charge and discharge current and environmental monitoring



Introduction

The current temperature monitoring module (C module for short) is an online battery monitoring sensor, which can be embedded into the existing monitoring system to realize online monitoring of the charging and discharging current and ambient temperature of the battery pack. The monitoring system controls and reads data by sending MODBUS commands to the C module, each C module has an address that can be set. The installation and wiring of the C module is extremely simple and convenient. It can be directly attached to the battery, and the detachable connecting wire is used, so that the operation of the battery will not be affected during construction.

The system topology is as follows:



The C module must be converted into a standard RS485 interface through a converter before it can be connected to the monitoring system, and a current transformer needs to be additionally configured. The module needs to be powered by external DC12V.

High stability

The long-term operation of the product is reliable and stable.

Strong anti-interference

High anti-interference design can block the ripple interference of high-power and high-frequency UPS.

Standard communication protocol

Support standard MODBUS protocol, access development is extremely simple.

Outward appearance

Simple and convenient installation

The module can be directly attached to the battery and adopts a detachable connecting wire, which will not affect the operation of the battery during construction.

Wide range of applications

Suitable for UPS/EPS/HVDC, data centers, communications, nuclear power, electricity, military, high-speed rail, subways, airports, factories, government departments, battery manufacturers, fire safety, etc.



Specification

Working environment

Operating temperature: $-5^{\circ}C \sim 50^{\circ}C$ Relative humidity: $5\% \sim 90\%$ Atmospheric pressure: $80 \sim 110$ kPa

Monitoring capability

A C module monitors the charge and discharge current and environment temperature of a group of batteries.

Monitoring range

2V, 6V, 12V battery groups

Power requirements

DC8~13V, 1W

Protection

Measurement circuit and power circuit with two-level protection

Communication interface

UART port, support MODBUS protocol

Measuring range and accuracy

8 8	•	
measurement content	range	precision
charge and discharge	0 \sim	±1%
current	1000A(standard)	
ambient temperature	-5°C~+99.9°C	±1°C

Insulation withstand voltage

2000VAC

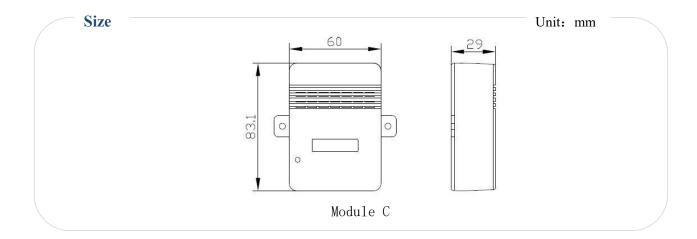
Installation method

Glued directly to the battery or mounted on the fixing bar **Weight**

75g

Reliability

Auto restart trigger: built-in WDT MTBF: 100,000 hours

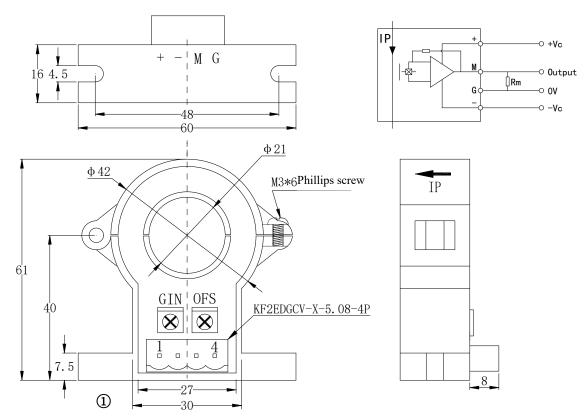


Matching Hall Current Sensor

1) Open Loop Hall Current Sensor ABAT-CS-210 IP=500A



Mechanical dimension



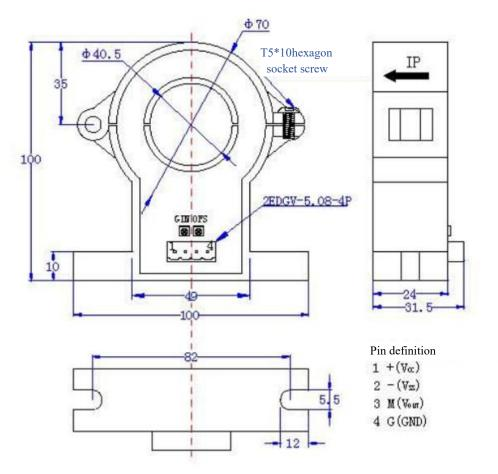
① The first supplier 7.5mm, the second supplier 6mm. By default, the two are shipped randomly in batches. Please note if you have special requirements.

Electrical data ABAT-CS-210 Unless otherwise stated, environmental parameters a	$re(a) T_A = 25 \circ C, R_L = 10 \text{ k}\Omega$
Туре	ABAT-CS-210
I _P (Rated input)	±500A
I _{PM} (Measure range)	±1000A
Vout (Rated output voltage)	$\pm 4\mathrm{V}$
V ₀ (Offset voltage)	$\pm 20 \mathrm{mV}$
V _C (Supply voltage)	± 12 VDC $\sim \pm 15$ VDC ($\pm 5\%$)
V _D (Galvanic isolation)	50Hz, 1min, 3KV
R _M (Load resistance)	≥10KΩ
ε_L (Linearity)	≤1%FS
X (Overall accuracy)	$\pm 1\%$
V _{OUT} (Offset voltage drift)	±0.5mV/°C
V _{OUT} (Amplitude voltage temperature drift)	≤0.1%/°C
I _C (Current consumption)	≤15mA
T _R (Response time)	<7µs
BW (Frequency bandwidth-3db)	DC~25KHz
di/dt accurately followed	>50A/µS
T _A (Ambient operating temperature)	-40~+85°C
T _s (Ambient storage temperature)	-40~+125°C
M (Mass)	≈65g
Standards	SJ 20790-2000; JB/T 7490-2007

2) Open Loop Hall Current Sensor ABAT-CS-405 IP=500A

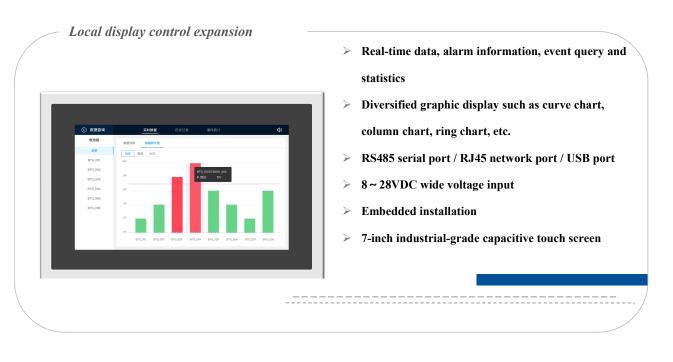


Mechanical dimension



Electrical dataABAT-CS-405Unless otherwise stated, environmental parameter	eters are@ $T_{\rm A} = 25 ^{\circ}{\rm C}, R_{\rm L} = 10 {\rm k}\Omega$
Туре	ABAT-CS-405
I _P (Rated input)	±500A
I _{PM} (Measure range)	±1000A
V _{OUT} (Rated output voltage)	$\pm 4V$
V ₀ (Offset voltage)	±20mV
V _C (Supply voltage)	± 12 VDC $\sim \pm 15$ VDC ($\pm 5\%$)
V _D (Galvanic isolation)	50Hz, 1min, 3KV
R _M (Load resistance)	≥10KΩ
ε_{L} (Linearity)	≤1%FS
X (Overall accuracy)	±1%
V _{OUT} (Offset voltage drift)	±0.5mV/°C
V _{OUT} (Amplitude voltage temperature drift)	≤0.1%/°C
I _C (Current consumption)	≤15mA
T _R (Response time)	<7µs
BW (Frequency bandwidth-3db)	DC~25KHz
di/dt accurately followed	>50A/µS
T _A (Ambient operating temperature)	-40~+85°C
T _s (Ambient storage temperature)	-40~+125°C
M(Mass)	≈65g
Standards	SJ 20790-2000; JB/T 7490-2007

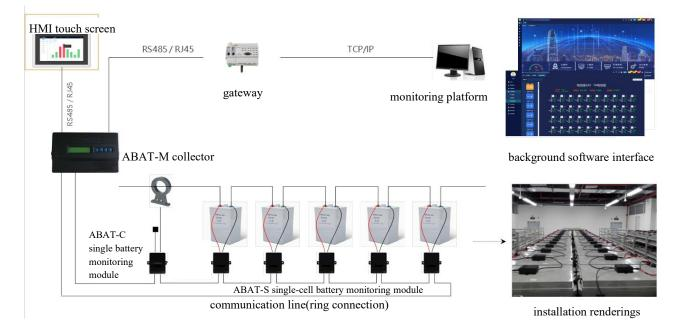
3.5 ABAT-D Touch Screen



Systematic introduction

As an optional module, ABAT-D-07 touch screen is connected to the collector through the serial port or network port to realize the expansion of the local display and control of the battery monitoring system. As a 7-inch capacitive touch screen, the touch screen adopts the Android system and has a built-in APP. The interface is clear and easy to control. It can query the real-time data, alarm records, chart display and event records of the battery monitoring system.

The system topology is as follows:



Performance parameters

main control performance parameters

operating system	Android 6.0
CPU	ARM architecture, 8 cores 2GHZ
running memory	1G
storage	8G

display performance parameters

colour	260,000 colors, 18bit palette RGB
display size	154.21(width)X85.92(height)
resolution	1024X600Pixel
backlight mode	LED
backlight brightness	250nit(adjustable)
perspective	full view
touch form	capacitive

Outward appearance

Front

Back



Technical Specifications

Working environment

Operating temperature: -10°C~50°C Relative humidity: 5%~95% Atmospheric pressure: 80~110kPa

Management ability

Each monitoring unit manages up to 15 collectors

Power requirements

The DC 8~28V is generally powered by the collector, and can also be powered by an external power source, and the power is less than 7W.

Communication interface

RS485 / LAN

Operating system

Android 6.0

CPU

ARM architecture, 8 cores 2.0GHZ

Running memory

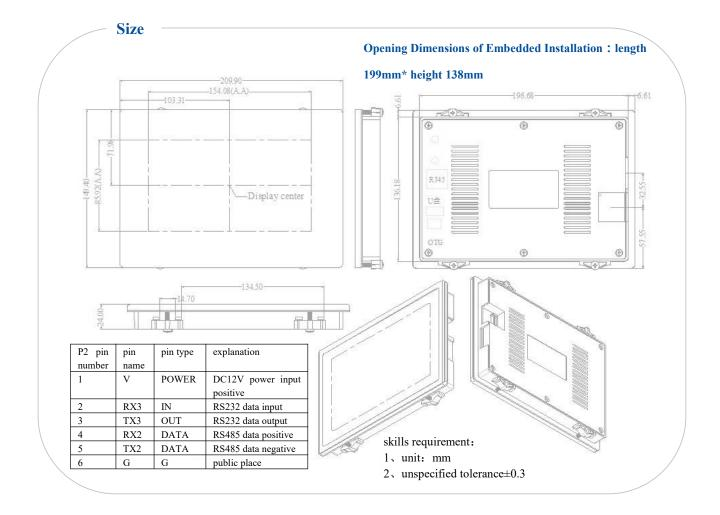
1G

Storage

8G

Installation method

embedded



Part of the interface display





3.6 Acrel-8000 Integrated Energy Efficiency Management System

Systematic introduction

Acrel-8000 integrated energy efficiency management system is a power monitoring and energy efficiency analysis product. The system is mainly composed of power supply system monitoring, air conditioning equipment monitoring, battery management, environmental monitoring, system integration and other functions.

Function introduction

Power supply system

Monitor the voltage, current, power, power factor, harmonic content, frequency, load rate of equipment power consumption, power utilization efficiency, etc. of the cabinet or UPS power supply.

Air conditioning equipment

Monitor the switching, cooling, heating, humidification, dehumidification, supply air and return air temperature and humidity of air-conditioning equipment.

Battery management

Monitor the voltage, internal resistance, fault and node temperature of each battery.

Environmental monitoring

Monitor the ambient temperature and humidity, air quality, water leakage status and other parameters of the data room.

System integration

Combining the above functions, it provides a convenient and easy-to-use, simple and beautiful monitoring system.



The home page displays the current data center PUE value, total energy consumption, IT energy consumption, air conditioning energy consumption, and other energy consumption.



Monitor battery pack voltage, current, floating current, pack temperature. Voltage, internal resistance, temperature of a single cell.

Headquarter:Acrel Co., Ltd. Address: 253 Yulv Road, Jiading District, Shanghai Telephone: 0086-21-69158338 0086-21-69156052 0086-21-59156392 0086-21-69156971 Fax: 0086-21-69158303 Website: www.acrel.cn Email: ACREL001@vip.163.com ZIP code: 201801 Manufacturing base:Jiangsu Acrel Electrical Manufacturing Co., LTD. Address: No.5 Dongmeng Road, Nanzha Street,Jiangyin City Telephone: 0086-510-86179966 Fax: 0086-510-86179975 Website: www.jsacrel.cn Email: sales@email.acrel.cn ZIP code: 214405